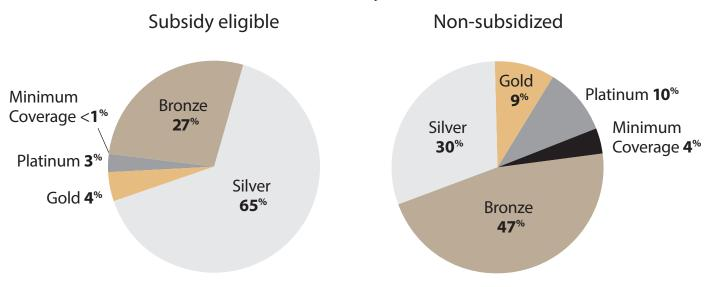
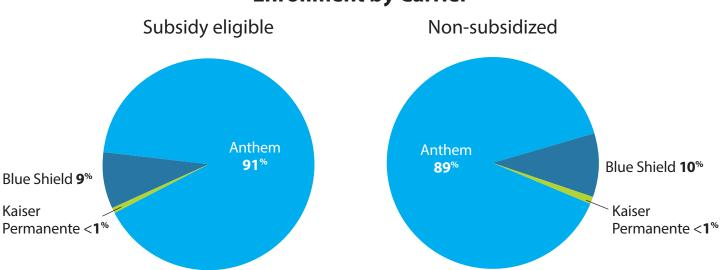


## **Enrollment Statistics** Northern Counties Region 1

Oct. 1, 2013, through Jan. 31, 2014 — Alpine, Amador, Butte, Calaveras, Colusa, Del Norte, Glenn, Humboldt, Lake, Lassen, Mendocino, Modoc, Nevada, Plumas, Shasta, Sierra, Siskiyou, Sutter, Tehama, Trinity, Tuolumne and Yuba counties

#### **Enrollment by Metal Tier**

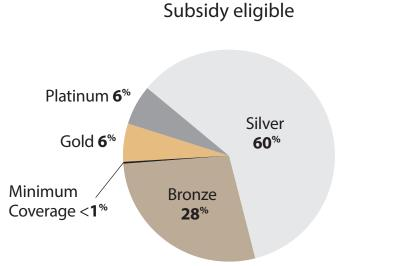




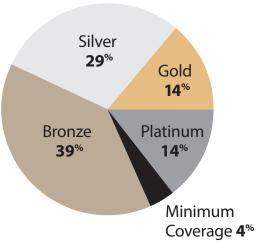
## **Enrollment Statistics** North Bay Region 2

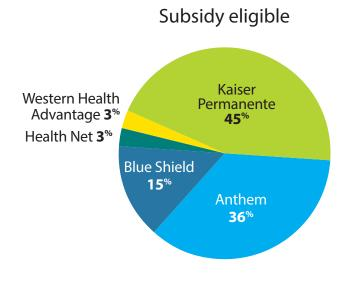
Oct. 1, 2013, through Jan. 31, 2014 — Marin, Napa, Solano and Sonoma counties

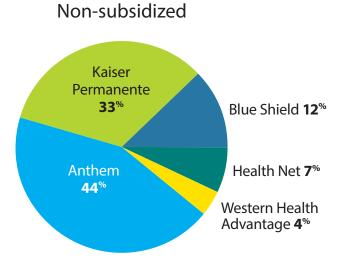
### **Enrollment by Metal Tier**



#### Non-subsidized



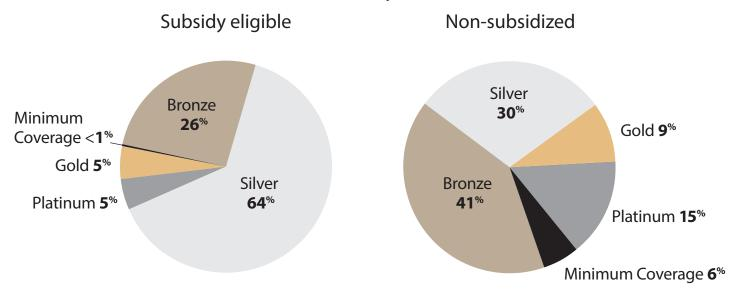


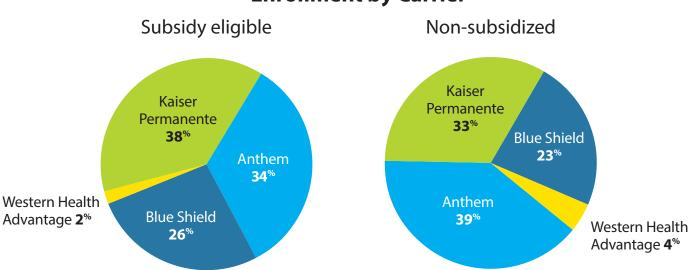


## **Enrollment Statistics** Greater Sacramento Region 3

Oct. 1, 2013, through Jan. 31, 2014 — Sacramento, Placer, El Dorado and Yolo counties

### **Enrollment by Metal Tier**



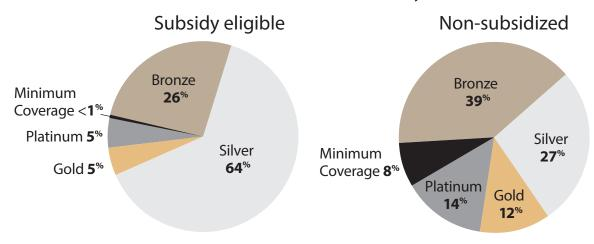


## **Enrollment by Metal Tier** Bay Area

Oct. 1, 2013, through Jan. 31, 2014

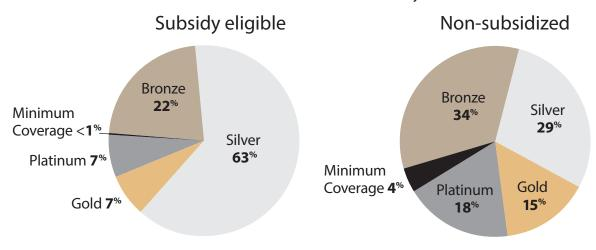


San Francisco County

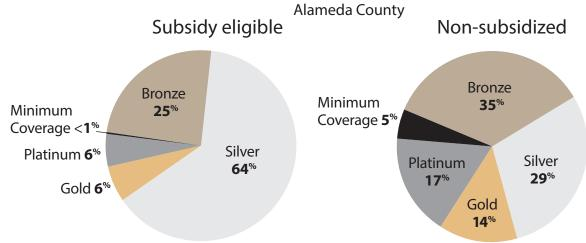


#### **Region 5**

Contra Costa County



### **Region 6**

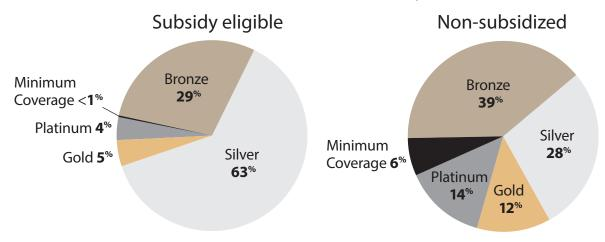


# **Enrollment by Metal Tier** Bay Area

Oct. 1, 2013, through Jan. 31, 2014

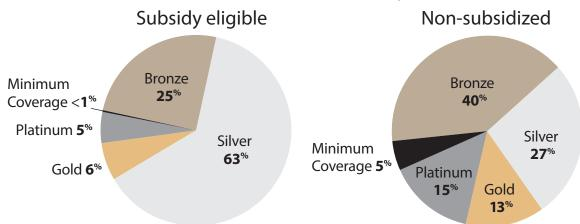
### **Region 7**

Santa Clara County



#### **Region 8**

San Mateo County

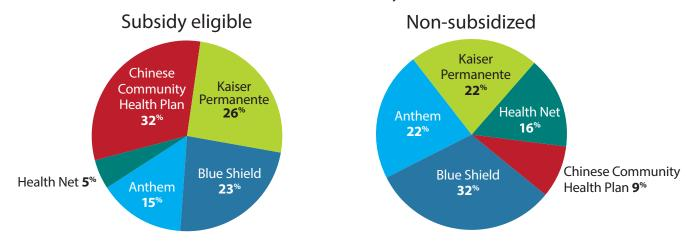


## **Enrollment by Carrier** Bay Area

Oct. 1, 2013, through Jan. 31, 2014

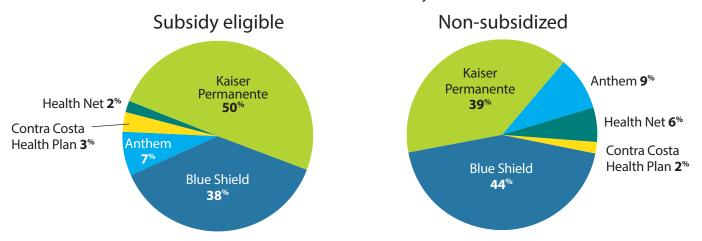


San Francisco County



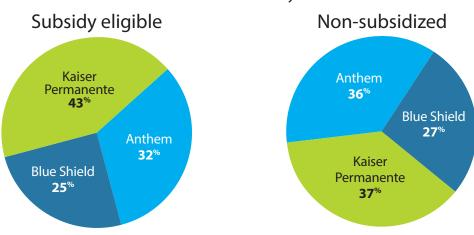
**Region 5** 

Contra Costa County



### **Region 6**

Alameda County

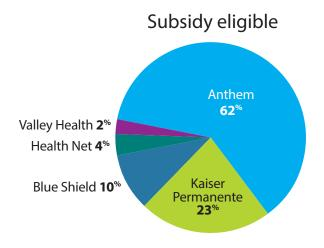


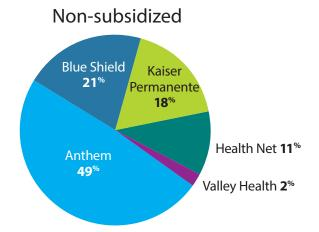
# **Enrollment by Carrier** Bay Area

Oct. 1, 2013, through Jan. 31, 2014

### **Region 7**

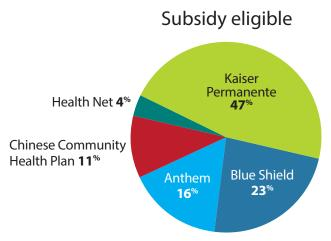
Santa Clara County

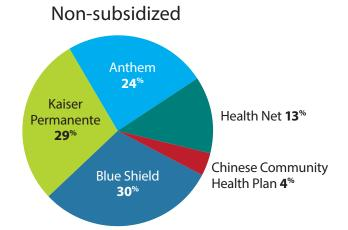




#### **Region 8**

San Mateo County

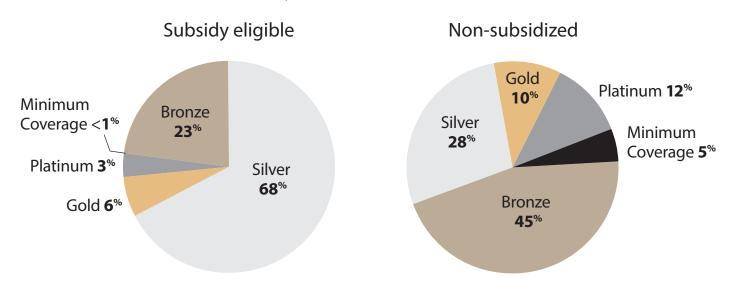




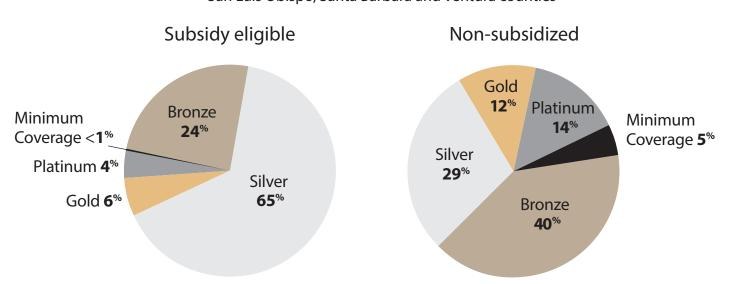
# **Enrollment by Metal Tier** Central Coast

Oct. 1, 2013, through Jan. 31, 2014

**Region 9**Monterey, San Benito and Santa Cruz counties



**Region 12**San Luis Obispo, Santa Barbara and Ventura counties

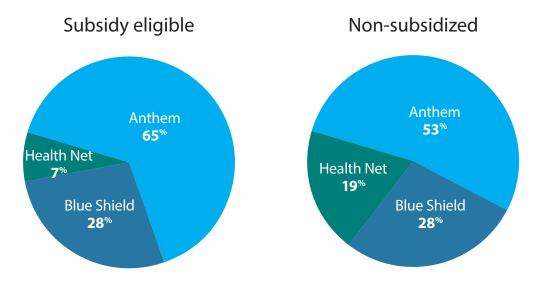


# **Enrollment by Carrier** Central Coast

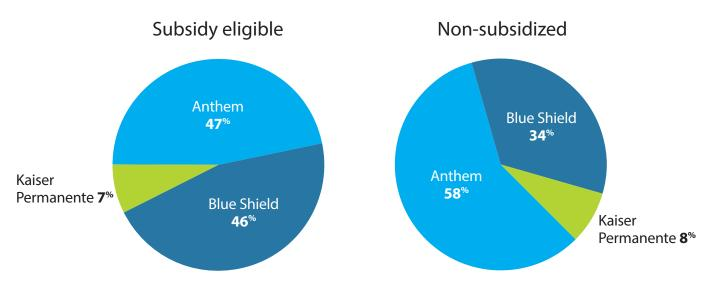
Oct. 1, 2013, through Jan. 31, 2014

Region 9

Monterey, San Benito and Santa Cruz counties



**Region 12**San Luis Obispo, Santa Barbara and Ventura counties



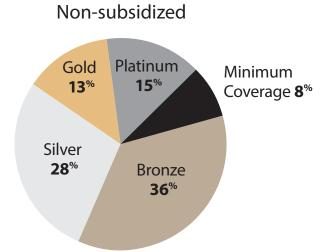
# **Enrollment by Metal Tier** Central Valley

Oct. 1, 2013, through Jan. 31, 2014

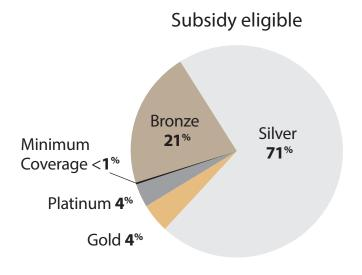
### **Region 10**

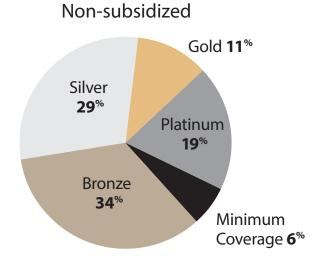
San Joaquin, Stanislaus, Merced, Mariposa and Tulare counties





**Region 11**Fresno, Kings and Madera counties





# **Enrollment by Metal Tier** Central Valley

Oct. 1, 2013, through Jan. 31, 2014

## **Region 14**

Kern County

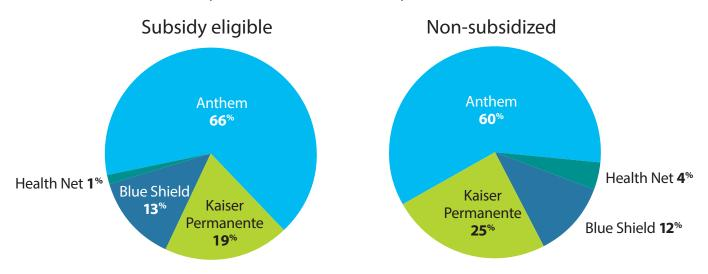


# **Enrollment by Carrier** Central Valley

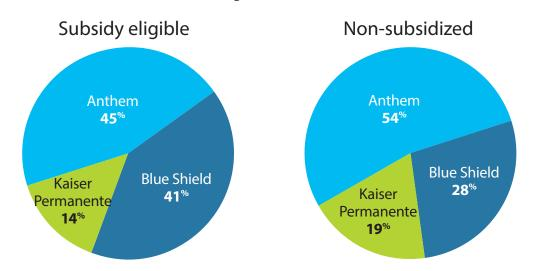
Oct. 1, 2013, through Jan. 31, 2014

## **Region 10**

San Joaquin, Stanislaus, Merced, Mariposa and Tulare counties



**Region 11**Fresno, Kings and Madera counties

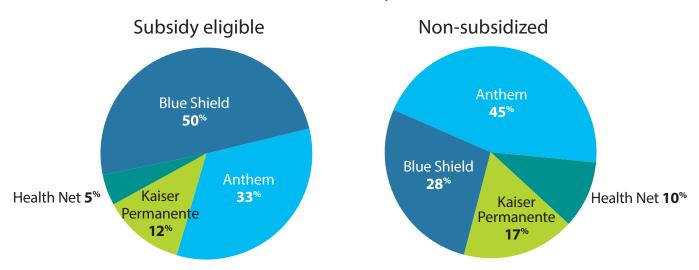


# **Enrollment by Carrier** Central Valley

Oct. 1, 2013, through Jan. 31, 2014


## **Region 14**

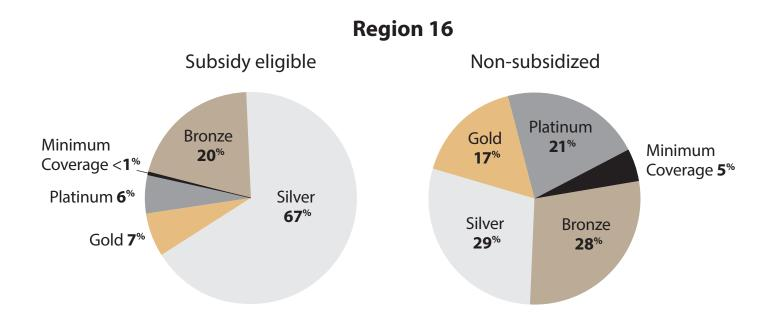
Kern County



# **Enrollment by Metal Tier** Los Angeles County

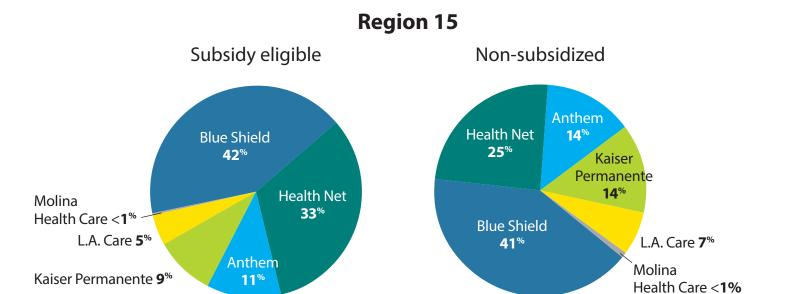
Oct. 1, 2013, through Jan. 31, 2014

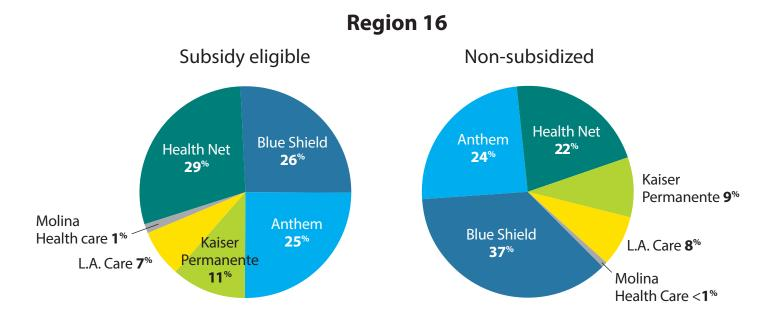




# **Enrollment by Carrier** Los Angeles County

Oct. 1, 2013, through Jan. 31, 2014

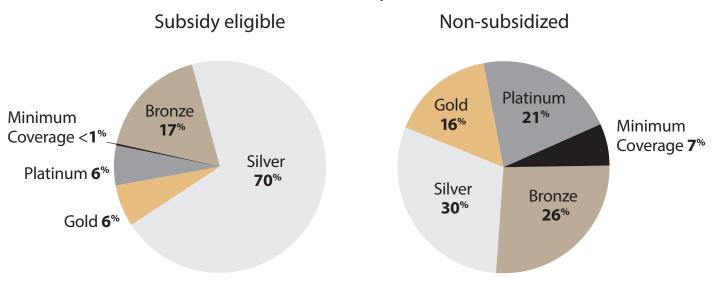


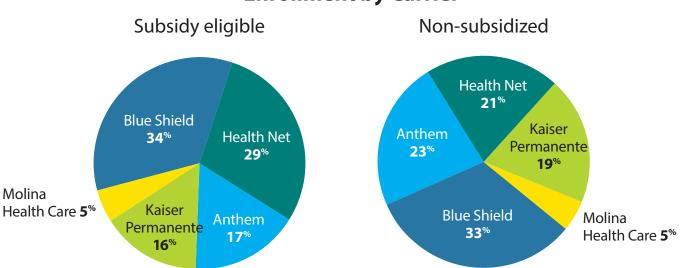


# **Enrollment Statistics** Inland Empire Region 17

Oct. 1, 2013, through Jan. 31, 2014

### **Enrollment by Metal Tier**

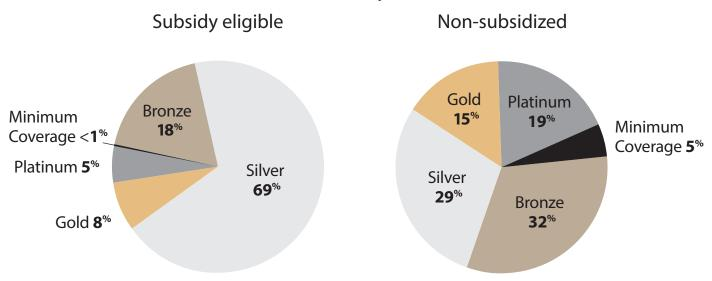


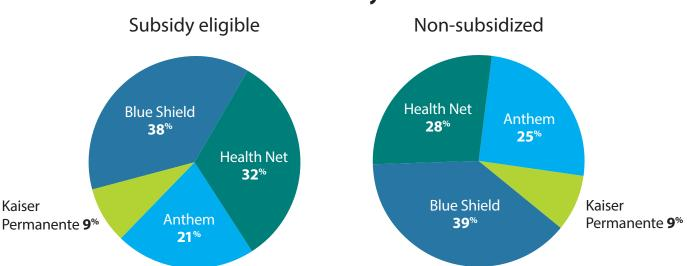


## **Enrollment Statistics** Orange County Region 18

Oct. 1, 2013, through Jan. 31, 2014

### **Enrollment by Metal Tier**

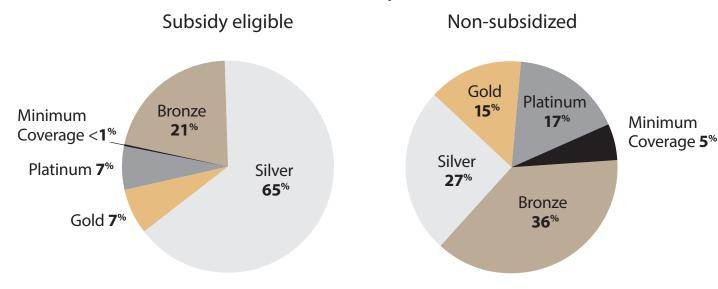


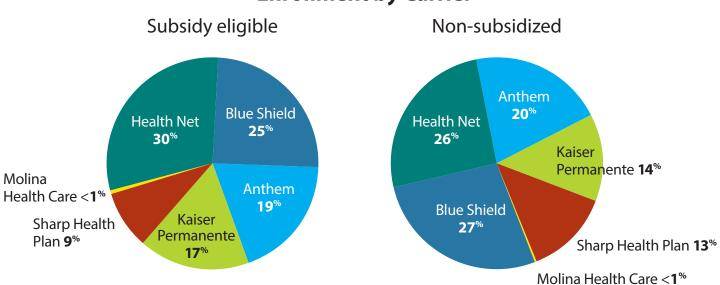


## **Enrollment Statistics** San Diego County Region 19

Oct. 1, 2013, through Jan. 31, 2014

#### **Enrollment by Metal Tier**





# **Pricing Regions**

